

Geo Sense Presentation



Geo Sense



What is it?

How does it work?

Before Geo Sense





www.alamy.cor

Break Beam Technology



a alamy stock photo



💧 GEO-Sense - The UK's leading Wi 🗙

Visit our Social Sites



Completed Projects





Digital Siganage ElephantWiFi		ViFi
Footfall	GEO-Sense	Marketing
Mobile Apps	TownWiFi	WIFI

Recent Posts

How ElephantWiFi & GEO-Sense helps Alcester town 20th September 2017 Does additional Footfall sensors increase Footfall counts? 1st August 2017 ElephantWiFi gets Elexon approval 20th July 2016

GEO-Sense Footfall Analytics

Footfall analytics in real time, what more could you ask for? GEO-Sense is much more than just counting Footfall.

GEO-Sense brings to you data not yet seen by conventional Footfall cameras or counters. capturing, storing, recalling, monitoring visitor movement and differentiating between new and repeat visitors, giving you a unique insight not only on visitor Footfall, but also invaluable information on visitor dwell times and how often they visit your venue.

Designed to help towns, cities and retailers really understand visitor information 24/7 using technology that

can actually differentiate between new and repeat visitors. **GEO-Sense** can track all W/Fi enabled devices, save the data and deliver analytics in real time, any time.

GEO-Sense is also responsive and 100% mobile compliant meaning not only will you have access to all the footfall data you need while in the office but you can take it on the move with you and access all the reports on your mobile or tablet.

Based on a proprietary system designed by ourselves **GEO-Sense** is capable of associating a unique ID to individuals, this unique approach to footfall allows us to provide a wealth of reports providing the type of information YOU want.



GEO-Sense Footfall Mobile view



MERTHYR TYDFIL County Borough Council Cyngor Bwrdeistref Sirol

Cyngor Bwrdeistref Sirol MERTHYR TUDFUL

☆ Ŭ 0



• How do we use it

• What does it mean to us

Dashboard

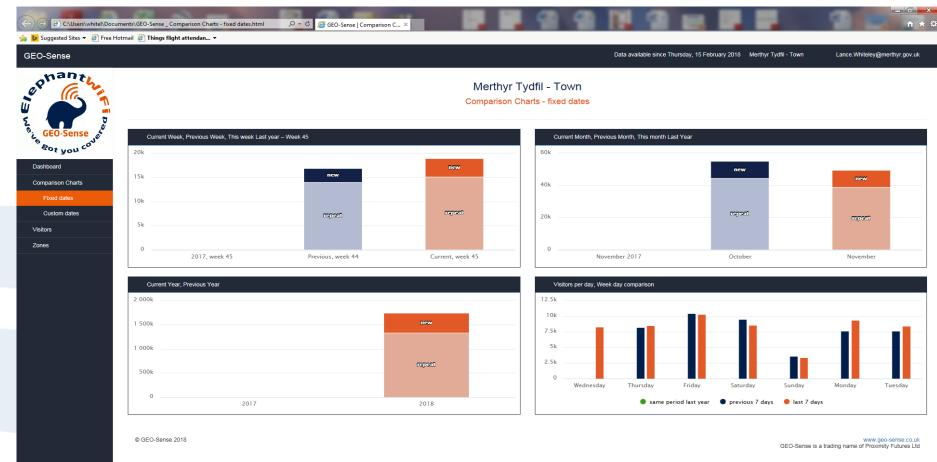


	ments\GEO-Sense_Dashboard.html	
GEO-Sense		Data available since Thursday, 15 February 2018 Merthyr Tydfil - Town Lance.Whiteley@merthyr.gov.ul
ephanthun .	Visitors, Last 7 days 56,726 Visitors per day, Last 31 days	Avg dweil time. Today 84 minutes Current visitors
Comparison Charts Visitors Zones	15k 10k 5k 0 8 Oct 10 Oct 12 Oct 14 Oct 16 Oct 18 Oct 20 Oct 22 Oct 24 Oct 26 Oct 28 Oct 30 Oct 1 Nov 3 Nov 5 Nov	1130
	unique visitors	
	Visitors per day, Last 7 days Vs previous week	Last 7 day stats
	10k 5k	 Wednesday Thursday Friday Saturday Sunday Monday Tuesday
	Average visitors per hour, Last 7 days 2k	Dwell time Analysis, Last 7 days 6k - 2 h 40 m
	1k	3k 0 Wednesday Thursday Friday Saturday Sunday Monday Tuesday
	0 1 2 3 4 5 6 7 8 9 10 11 12 13 14 15 16 17 18 19 20 21 22 23 • average visitors	

© GEO-Sense 2018

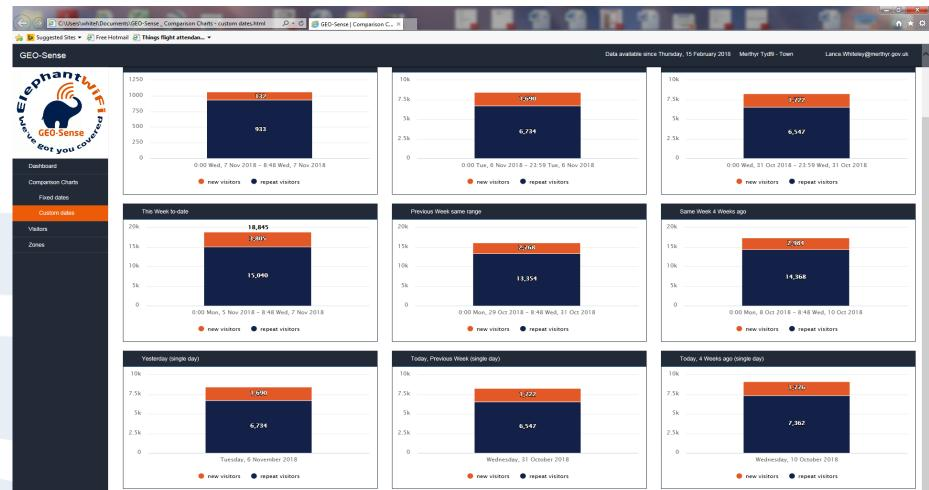


Fixed Date Comparison





Custom Date Comparison

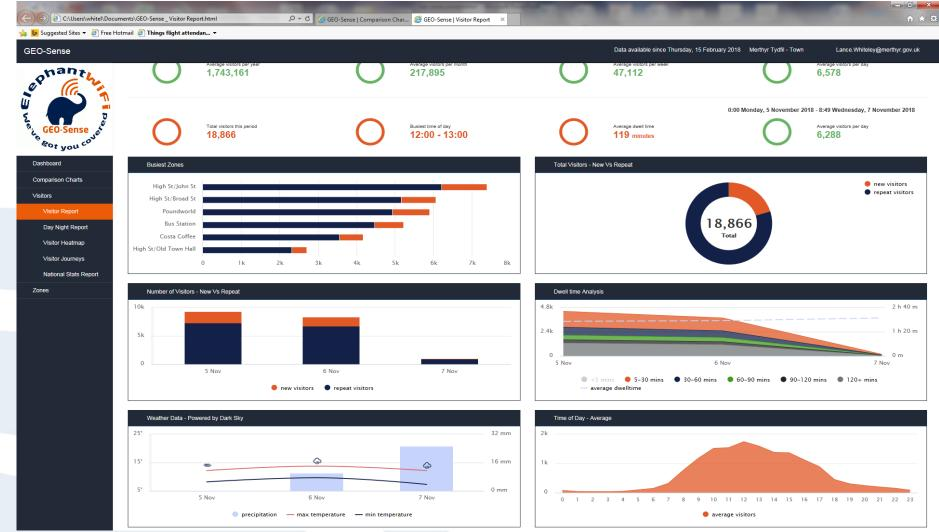


© GEO-Sense 2018

V

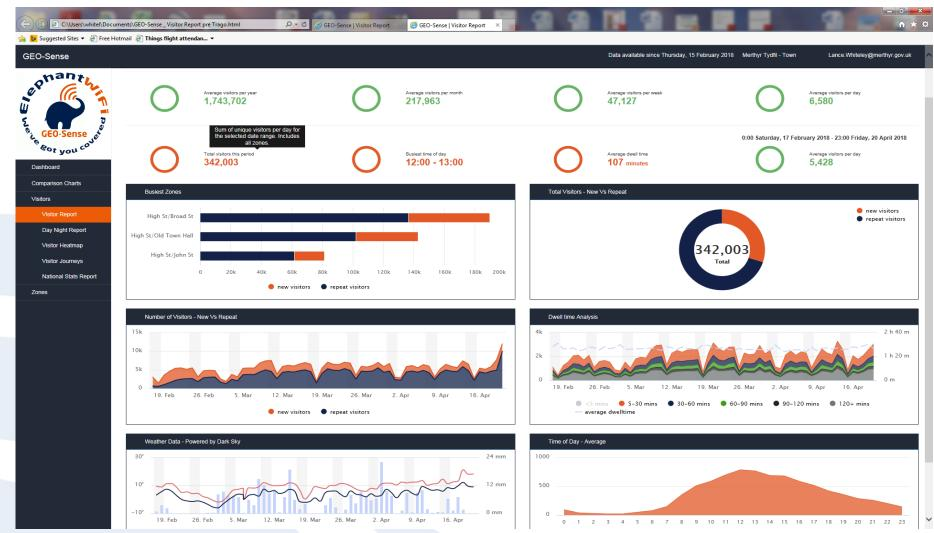
Visitor Report





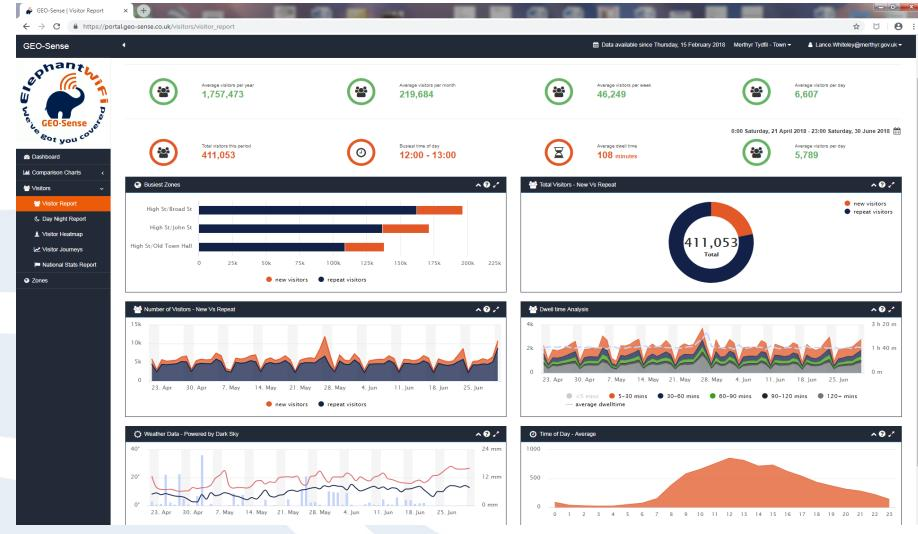


Pre Trago Visitor Report





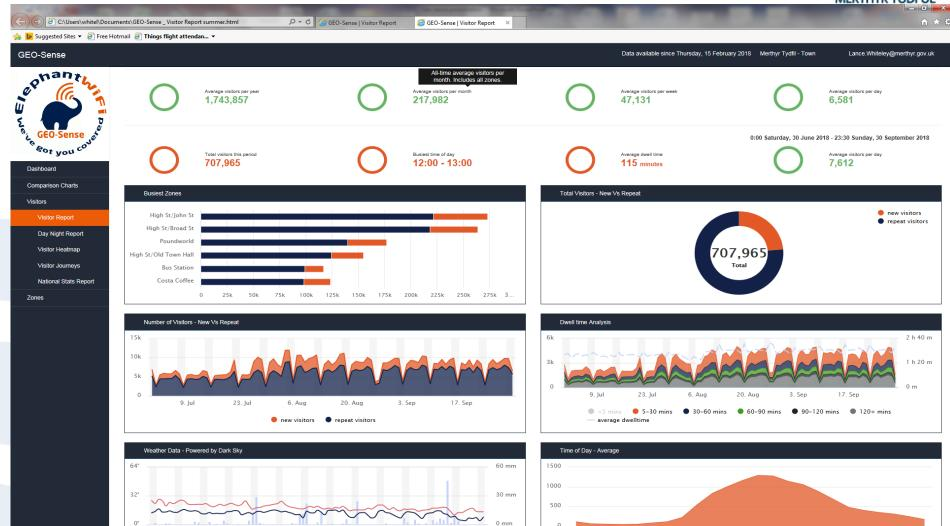
Post Trago Visitor Report





0 1 2 3 4 5 6 7 8 9 10 11 12 13 14 15 16 17 18 19 20 21 22 23

Summer Visitor Report



23. Jul

9. Jul

6. Aug

20. Aug

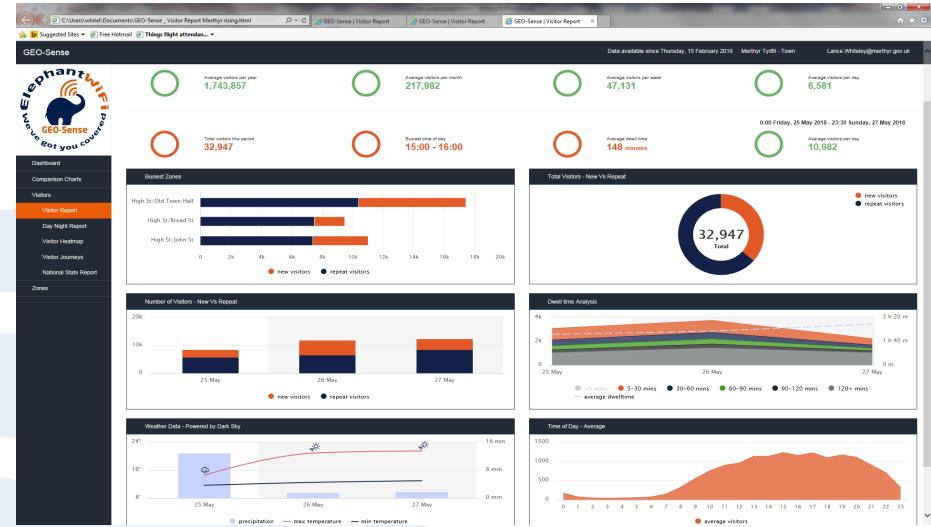
3. Sep

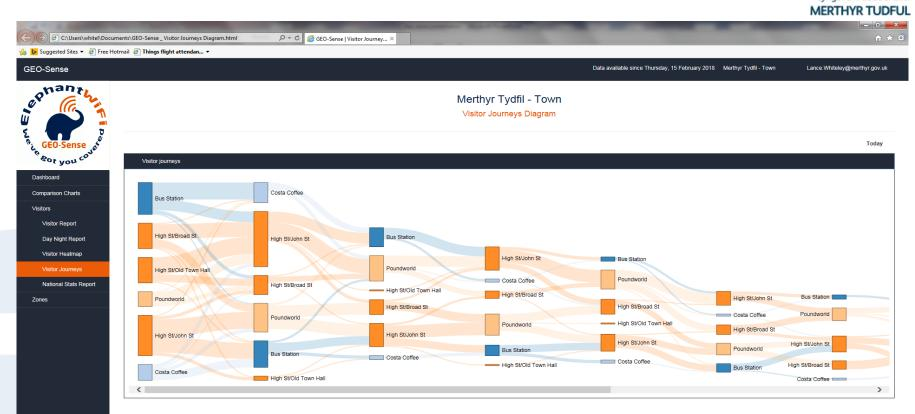
17. Sep

1. Oct



Merthyr Rising Weekend





Merthyr Visitor Journeys

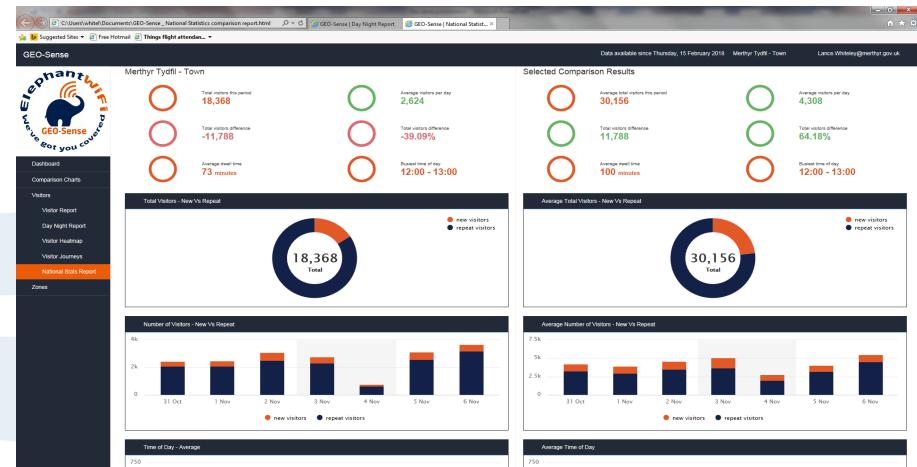
© GEO-Sense 2018

www.geo-sense.co.uk GEO-Sense is a trading name of Proximity Futures Ltd



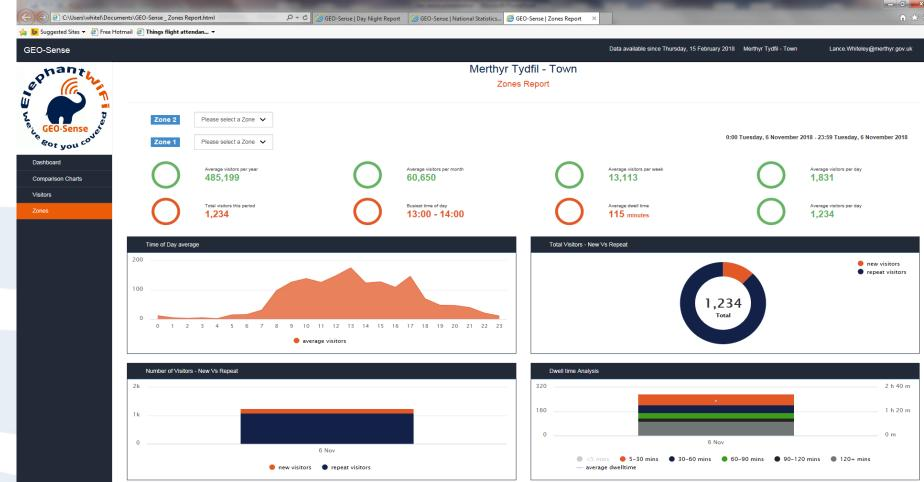


National Stats Comparison





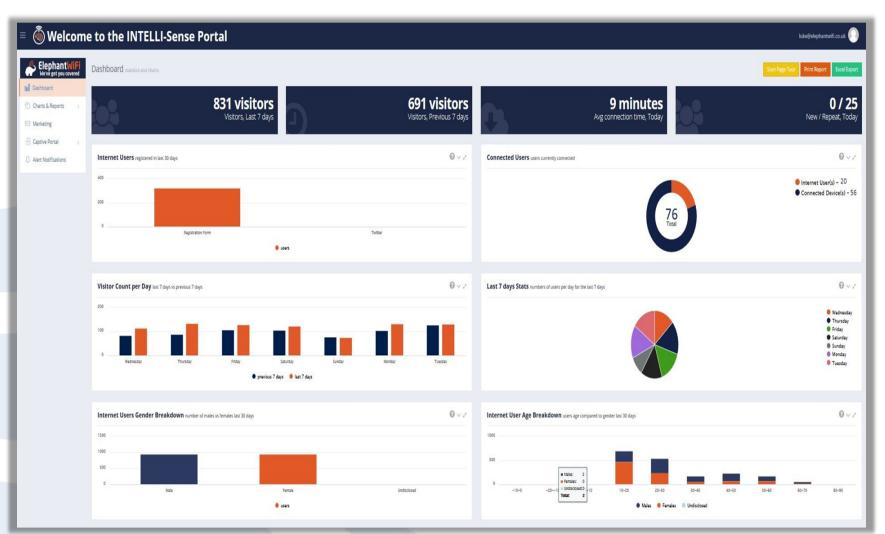




© GEO-Sense 2018

www.geo-sense.co.uk GEO-Sense is a trading name of Proximity Futures Ltd

Emerging Technologies Intelli Sense



MERTHYR TYDFIL County Borough Council Cyngor Bwrdeistref Sirol MERTHYR TUDFUL

The Future



• Next steps – Intelli Sense





End



